

Wednesday, September 26, 2018

FX Themes/Strategy/Trading Ideas

- Despite the yet firmer UST curve (10y briefly above 3.10%), the USD closed mixed to slightly softer again on Tuesday as the 2-day FOMC got underway. The EUR-USD managed to inch higher slightly despite the ECB's Praet dousing the earlier comments from Draghi, and perhaps drawing some support from supportive Italian political headlines.
- The cyclicals meanwhile also continued to underperform across the board while the GBP-USD pushed higher again despite less than encouraging Brexitrelated news flow and the opmarket already loaded heavily for bear.
- On the risk appetite front, the FXSI (FX Sentiment Index) continued to drill lower within Risk-Neutral territory on Tuesday and may well drift into Risk-On territory in due course.
- The DXY may in the interim continue to contemplate the 94.00 support pending the outcome of the FOMC. Barring any unduly hawkish outcome from the FOMC (dot plots, intended terminal rate, forward guidance), if risk appetite continues to improve, we'd expect the USD to continue to be on the defensive within G10 space.
- Ahead of the FOMC this week and if investor uncertainty remains under containment, we reiterate to think that firmer US yields may continue to translate into a firmer USD-JPY from a tactical perspective. From a spot ref of 112.89 on Tuesday, we target 114.65 and place a stop at 112.00.

Treasury Research & Strategy

Emmanuel Ng

+65 6530 4037 ngcyemmanuel@ocbc.com

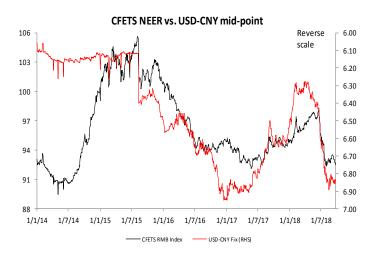
Terence Wu

+65 6530 4367 TerenceWu@ocbc.com



Asian FX

- In recent weeks, firmer curves in the majors have tagged their Asian counterparts in sympathy (partially suspending arguments pertaining to interest rate parity conditions, relative macro underpinnings, and real interest rates).
- Asian FX however has reacted to a different dynamic since mid-August, retreating against the USD amid ongoing Sino-US trade tensions and the repricing in EM.
- Pending the FOMC, the market's preference may be to retain an inherently long bias (spot, points and gamma) in Asia, especially for the likes of INR, IDR, and PHP.
- On the net portfolio front, net inflows remain supportive of the KRW and TWD, while net inflow momentum for the THB is moderating. Elsewhere, outflow pressure for the INR and PHP is persisting, although this is compressing for the IDR.
- SGD NEER: The SGD NEER is firmer this morning at around +1.41% above its
 perceived parity with NEER-implied USD-SGD thresholds a touch higher on
 the day. In the interim, retain a top heavy bias for USD-SGD with points likely
 to continue leaning left if investors increasingly price in another slope
 steepening next month. Next key support expected at the 100-day MA 1.3593).
- CFETS RMB Index: The USD-CNY mid-point rose less than expected to 6.8571 this morning from 6.8440 on Tuesday. This however still took the CFETS RMB Index lower to 94.49 from 92.66, continuing its recent drip lower.





Source: OCBC Bank, Bloomberg



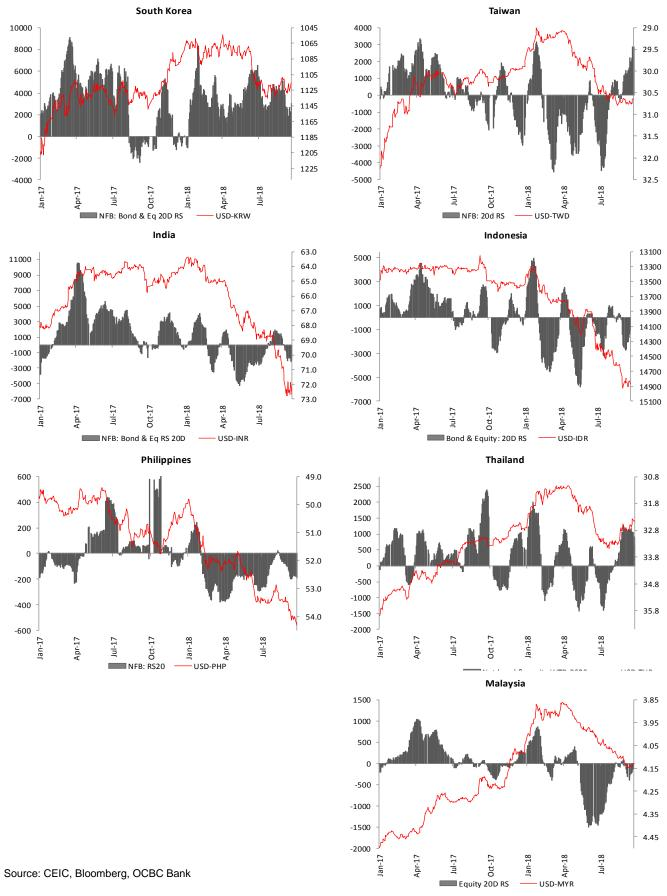
Short term Asian FX/bond market views

Currency	Bias	Rationale
USD-CNH	<i>↔</i> /↓	Some stability in FX is still expected in the near term. Premier Li indicates no intent for competitive devaluation. Note however softening CFETS RMB Index of late. The FX vol curve has softened but this belies the riskies continuing to lean in favor of the USD. Firm CPI readings may be expected to keep the yield curves supported.
USD-KRW	<i>↔</i> /↓	Weaker than expected unemployment print may douse rate hike expectations; BOK board member warns against rate hikes on tepid inflation. Onshore govie and NDIRS curves taking cues from G3 curves.
USD-TWD	↓	Expect to track North Asian trends in general; flow dynamics remain supportive amid recovering EM sentiment.
USD-INR	<i>↔I</i> ↑	Govie yields are easier as risk aversion dissipates. Monitor potential for a rate hike (despite the softer than expected Aug CPI) and administrative measures from the authorities. Current account concerns for India plus the larger EM overhang may continue to see outsized vulnerability of the INR relative to the neutral net portfolio flow environment.Latest FX measures did not surprise prior expectations; net bond/equity outflows continue to deepen. Investors awaiting potential new administrative measures.
USD-SGD	↓	Pause in broad USD momentum cap near term advances in the pair; balance of considerations may now tilt towards external uncertainties in the MAS's October decision. NEER may remain afloat above +1.00% if risk appetite remains supported.
USD-MYR	<i>↔</i> /↓	BNM static in September; MYR remains vulnerable in line with its peers. Reported net equity outflows neutral. On a related note, expect SGD-MYR to continue to attmept to lift, especially with 3.00 now having been violated. Govie curve capitulating lower in line with the region.
USD-IDR	\leftrightarrow	Bounce in global investor sentiment is benefitting the IDR and local govies. Note however potential for expectations for BI to hike in September again. Net bond outflows are compressing.
USD-THB	↓	Govie and NDIRS curves firming slightly with BOT MPC members shifting towards an eventual hike. We note however a lack of immediate inflation risks. Note however that the BOT governor noted that there is currenlt no shift to a hwakish stance.
USD-PHP	↑	BSP rate hiked 50 bps in August, as expected by some quarters; BSP retains a hawkish stance, ready to hike further if inflation remains tilted higher.

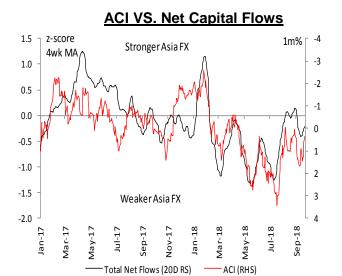
Source: OCBC Bank



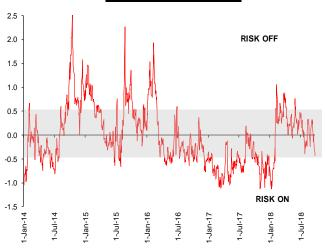








FX Sentiment Index



Source: OCBC Bank Source: OCBC Bank

				1 M	Corre	lati	on l	Matı	rix			
	DXY	USGG10	CNY	SPX	MSELCAPF	CRY	JPY	CL1	VIX	ITRXEX	CNH	EUR
DXY	1.000	-0.703	-0.160	-0.805	-0.056	-0.513	-0.787	-0.696	0.669	0.818	0.000	-0.965
THB	0.880	-0.733	-0.134	-0.834	-0.182	-0.477	-0.817	-0.708	0.790	0.765	0.000	-0.862
CAD	0.831	-0.456	0.048	-0.787	-0.303	-0.552	-0.569	-0.614	0.821	0.608	0.263	-0.815
SGD	0.785	-0.264	0.330	-0.762	-0.555	-0.636	-0.461	-0.579	0.758	0.471	0.470	-0.853
CHF	0.652	-0.673	-0.466	-0.543	0.257	-0.102	-0.632	-0.458	0.235	0.589	-0.429	-0.544
TWD	0.212	0.136	0.260	-0.487	-0.774	-0.635	-0.107	-0.463	0.334	-0.067	0.141	-0.346
MYR	0.100	0.459	0.652	-0.186	-0.872	-0.302	0.261	0.069	0.288	-0.123	0.597	-0.248
KRW	0.043	0.481	0.611	-0.465	-0.952	-0.495	0.157	-0.261	0.419	-0.345	0.464	-0.232
IDR	0.012	0.509	0.625	-0.088	-0.679	-0.166	0.374	0.174	0.252	-0.209	0.607	-0.090
CNH	0.000	0.498	0.852	-0.121	-0.552	-0.159	0.356	0.200	0.305	-0.205	1.000	-0.102
CNY	-0.160	0.719	1.000	0.082	-0.680	-0.028	0.551	0.321	0.004	-0.524	0.852	0.019
INR	-0.214	0.792	0.861	0.013	-0.828	-0.082	0.588	0.290	0.103	-0.562	0.751	0.061
PHP	-0.574	0.879	0.798	0.285	-0.699	0.195	0.724	0.437	-0.282	-0.793	0.505	0.430
AUD	-0.609	0.035	-0.545	0.635	0.692	0.484	0.256	0.396	-0.641	-0.257	-0.654	0.714
NZD	-0.611	0.016	-0.549	0.657	0.752	0.561	0.246	0.417	-0.580	-0.251	-0.589	0.724
USGG10	-0.703	1.000	0.719	0.560	-0.463	0.292	0.929	0.688	-0.465	-0.869	0.498	0.612
JPY	-0.787	0.929	0.551	0.769	-0.176	0.440	1.000	0.774	-0.662	-0.832	0.356	0.769
GBP	-0.797	0.849	0.640	0.578	-0.410	0.213	0.806	0.602	-0.457	-0.797	0.446	0.670

Technical support and resistance levels

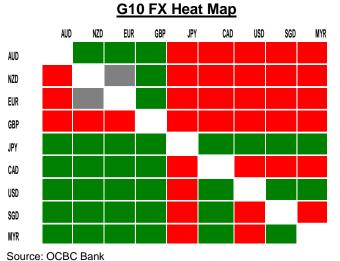
	00	04	C	D4	D0
	S2	S1	Current	R1	R2
EUR-USD	1.1615	1.1700	1.1765	1.1795	1.1800
GBP-USD	1.2985	1.3100	1.3179	1.3200	1.3275
AUD-USD	0.7094	0.7200	0.7278	0.7296	0.7300
NZD-USD	0.6600	0.6666	0.6675	0.6700	0.6702
USD-CAD	1.2885	1.2900	1.2946	1.3000	1.3049
USD-JPY	111.41	112.00	112.92	113.00	113.03
USD-SGD	1.3607	1.3622	1.3651	1.3688	1.3700
EUR-SGD	1.6000	1.6004	1.6061	1.6085	1.6100
JPY-SGD	1.2047	1.2072	1.2090	1.2100	1.2212
GBP-SGD	1.7774	1.7900	1.7992	1.8000	1.8105
AUD-SGD	0.9784	0.9900	0.9936	0.9979	0.9986
Gold	1192.37	1200.00	1200.60	1204.98	1206.91
Silver	13.91	14.30	14.40	14.40	14.65
Crude	71.66	71.95	72.20	72.62	72.78

Source: Bloomberg Source: OCBC Bank

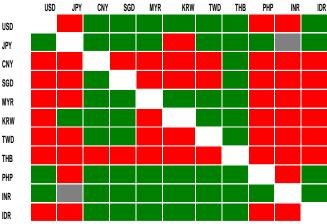
0.694

-0.695 -0.754

-0.102







Source: OCBC Bank

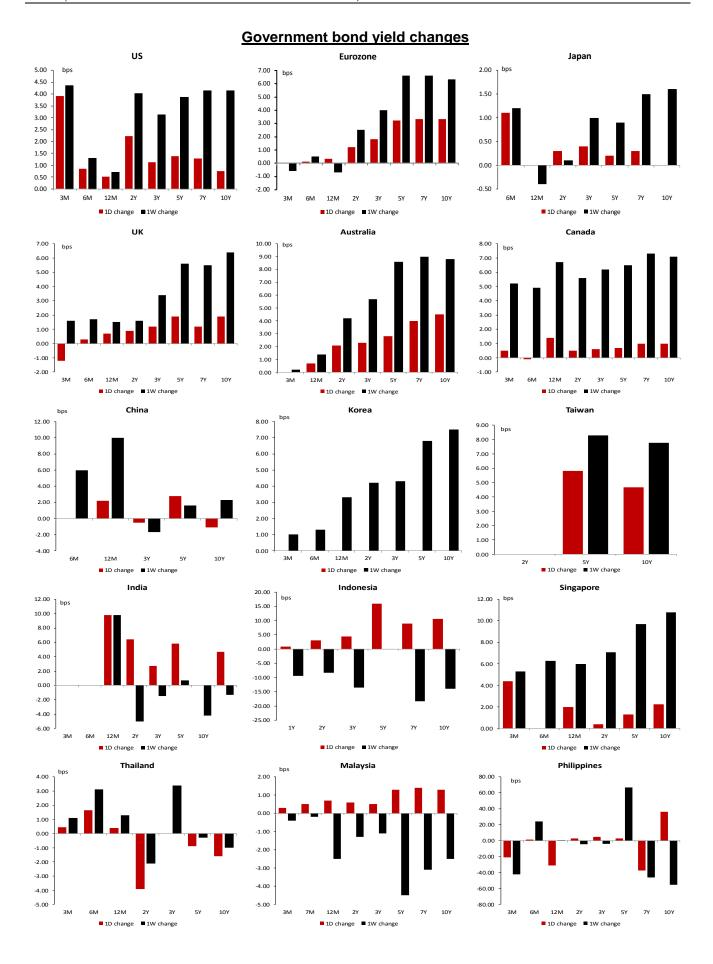
EUR

-0.965

0.838

0.224 **0.582 0.769**







FX Trade Recommendations

Inception		B/S	B/S Currency Spot Target Stop/Trailing Stop Rationale				Rationale				
	TACTICAL										
1	11-Sep-18		В	GBP-USD	1.3056	1.3325	1.2920	Positoning ahed of BOE MPC and positivty from Brexit news flow			
2	20-Sep-18		В	EUR-USD	1.1702	1.1900	1.1600	Risk appetite recovery, rate differentials on back burner			
3	20-Sep-18		В	USD-JPY	112.89	114.65	112.00	USD-JPY responsive to firmer US rates			
	STRUCTURA	L									
	-		-	-	-	-	-	-			
	RECENTLY CLOSED TRADE IDEAS										
	Inception	Close	B/S	Currency	Spot		Close	Rationale	P/L (%)*		
1	07-Sep-18	12-Sep-18	В	USD-CAD	1.3137		1.3020	USD resilience, NAFTA uncertainty	-0.89		
2	10-Sep-18	13-Sep-18	s	USD-JPY	111.05		111.95	Risk of further global market uncertainty	-0.81		
3	04-Sep-18	19-Sep-18	s	AUD-USD	0.7190		0.7275	Vulnerability to contagion, static RBA	-1.18		
* re	* realized, excl carry										



This publication is solely for information purposes only and may not be published, circulated, reproduced or distributed in whole or in part to any other person without our prior written consent. This publication should not be construed as an offer or solicitation for the subscription, purchase or sale of the securities/instruments mentioned herein. Any forecast on the economy, stock market, bond market and economic trends of the markets provided is not necessarily indicative of the future or likely performance of the securities/instruments. Whilst the information contained herein has been compiled from sources believed to be reliable and we have taken all reasonable care to ensure that the information contained in this publication is not untrue or misleading at the time of publication, we cannot guarantee and we make no representation as to its accuracy or completeness, and you should not act on it without first independently verifying its contents. The securities/instruments mentioned in this publication may not be suitable for investment by all investors. Any opinion or estimate contained in this report is subject to change without notice. We have not given any consideration to and we have not made any investigation of the investment objectives, financial situation or particular needs of the recipient or any class of persons, and accordingly, no warranty whatsoever is given and no liability whatsoever is accepted for any loss arising whether directly or indirectly as a result of the recipient or any class of persons acting on such information or opinion or estimate. This publication may cover a wide range of topics and is not intended to be a comprehensive study or to provide any recommendation or advice on personal investing or financial planning. Accordingly, they should not be relied on or treated as a substitute for specific advice concerning individual situations. Please seek advice from a financial adviser regarding the suitability of any investment product taking into account your specific investment objectives, financial situation or particular needs before you make a commitment to purchase the investment product. OCBC and/or its related and affiliated corporations may at any time make markets in the securities/instruments mentioned in this publication and together with their respective directors and officers, may have or take positions in the securities/instruments mentioned in this publication and may be engaged in purchasing or selling the same for themselves or their clients, and may also perform or seek to perform broking and other investment or securities-related services for the corporations whose securities are mentioned in this publication as well as other parties generally.

This report is intended for your sole use and information. By accepting this report, you agree that you shall not share, communicate, distribute, deliver a copy of or otherwise disclose in any way all or any part of this report or any information contained herein (such report, part thereof and information, "Relevant Materials") to any person or entity (including, without limitation, any overseas office, affiliate, parent entity, subsidiary entity or related entity) (any such person or entity, a "Relevant Entity") in breach of any law, rule, regulation, guidance or similar. In particular, you agree not to share, communicate, distribute, deliver or otherwise disclose any Relevant Materials to any Relevant Entity that is subject to the Markets in Financial Instruments Directive (2014/65/EU) ("MiFID") and the EU's Markets in Financial Instruments Regulation (600/2014) ("MiFIR") (together referred to as "MiFID II"), or any part thereof, as implemented in any jurisdiction. No member of the OCBC Group shall be liable or responsible for the compliance by you or any Relevant Entity with any law, rule, regulation, guidance or similar (including, without limitation, MiFID II, as implemented in any jurisdiction).

Co.Reg.no.:193200032W